Facing the Multimode Challenge Head On:

Best Practices for Tracking and Linking Dynamically Changing Relationships

March 24, 2011

Presentation to FedCASIC Annalee Kelly Jennifer McNulty



Introduction

- Family and Child Experiences Survey (FACES)
- Tracking Sample Members
- The Survey Management System





Components of a Dynamic Tracking System

- Allows for Changing Status Codes
- Tracking and Linking Entities (child, parent, school)
 - Within waves
 - Between waves

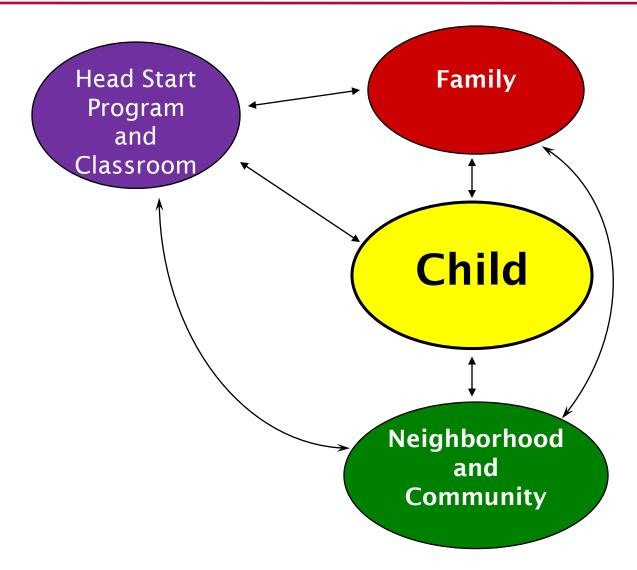
Produce Reports

- Monitor status codes
- Track entity relationship changes
- Prepare sample for next round





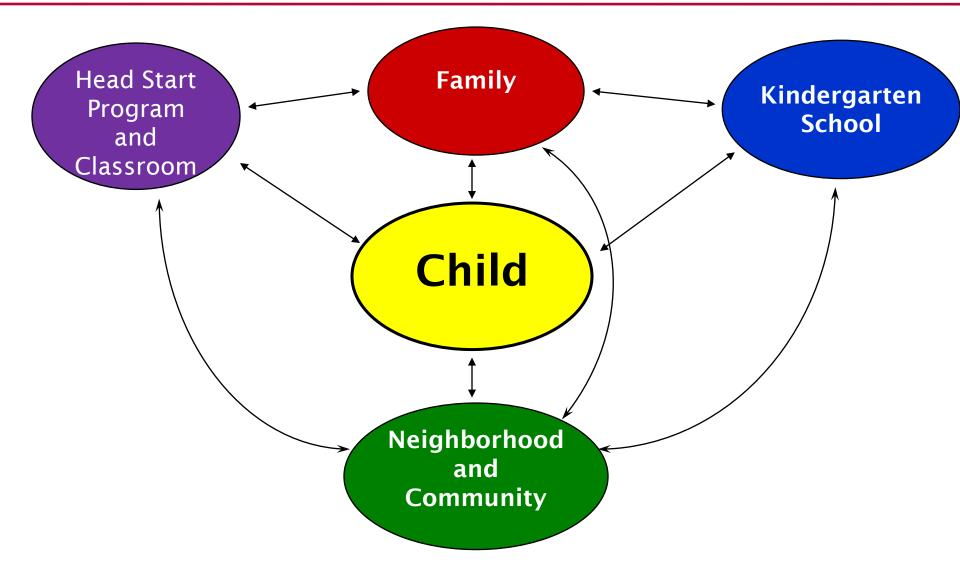
The Family and Child Experiences Survey







The Family and Child Experiences Survey







FACES Data Collection Components

		Fall 2009	Spring 2010	Spring 2011	Spring 2012
Instrument	Mode	Chil Head		Child in Head Start or Kindergarten	Child in Kindergarten
Assessment	CAPI @ center (HS) or @ child's home (K)	x	X	x	x
Parent Interview	CAPI (Fall 09), CATI	X	X	X	X
HS Teacher Child Rating	Web or Paper	X	X	X	
HS Teacher Interview	САРІ	X	Х	X	
HS Classroom Observation	Paper		X	X	
K Teacher Survey	Web or Paper			x	x
K Teacher Child Rating	Web or Paper			X	x



FACES Data Collection Components

		Fall 2009	Spring 2010	Spring 2011	Spring 2012		
Instrument	Mode	Chil Head	-	Child in Head Start or Kindergarten	Child in Kindergarten		
Assessment	CAPI @ center (HS) or @ child's home (K)	x	X	x	x		
Parent Interview	CAPI (Fall 09), CATI	X	X	X	X		
HS Teacher Child Rating	Web or Paper	X	X	X			
HS Teacher Interview	САРІ	X	X	X			
HS Classroom Observation	Paper		X	X			
K Teacher Survey	Web or Paper			X	X		
K Teacher Child Rating	Web or Paper			X	X		

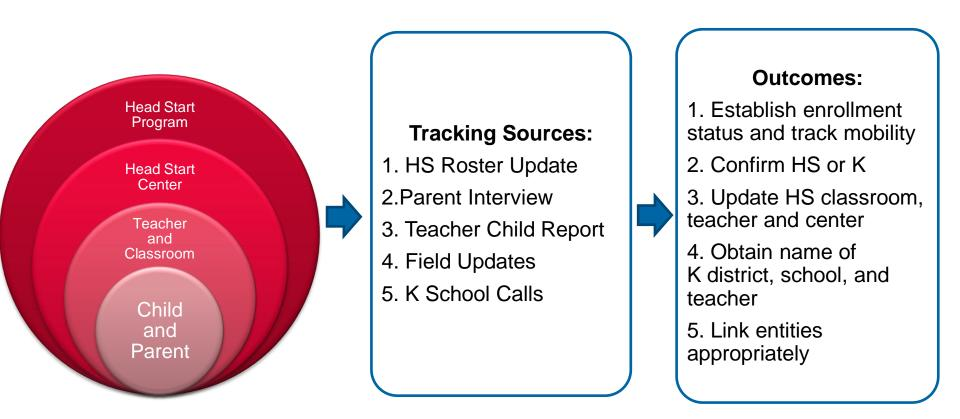


FACES Data Collection Components

		Fall 2009	Spring 2010	Spring 2011	Spring 2012
Instrument	Mode	Chil Head		Child in Head Start or Kindergarten	Child in Kindergarten
Assessment	CAPI @ center (HS) or @ child's home (K)	x	X	X	x
Parent Interview	CAPI (Fall 09), CATI	X	X	X	X
HS Teacher Child Rating	Web or Paper	X	X	X	
HS Teacher Interview	САРІ	X	X	X	
HS Classroom Observation	Paper		X	X	
K Teacher Survey	Web or Paper			X	X
K Teacher Child Rating	Web or Paper			X	x



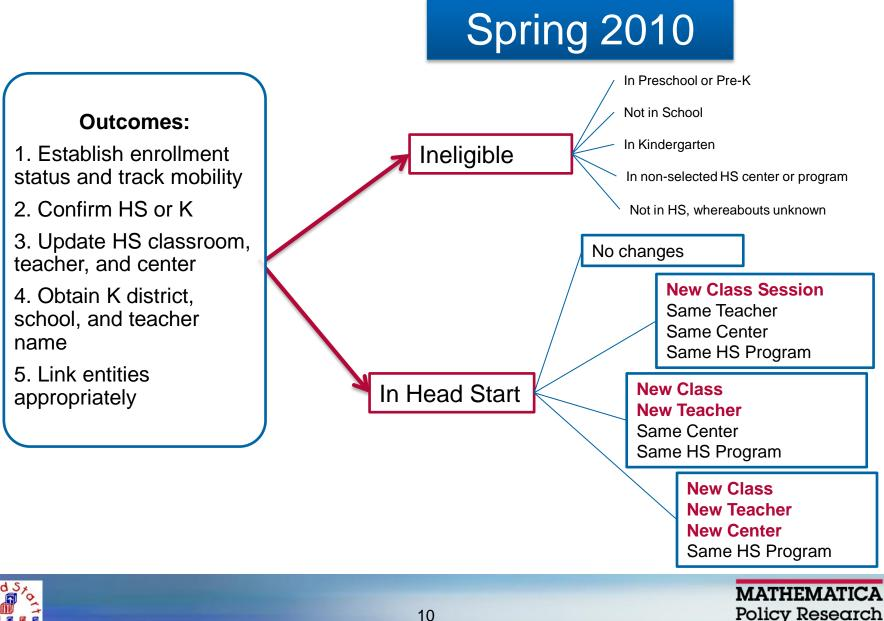
Sample Tracking



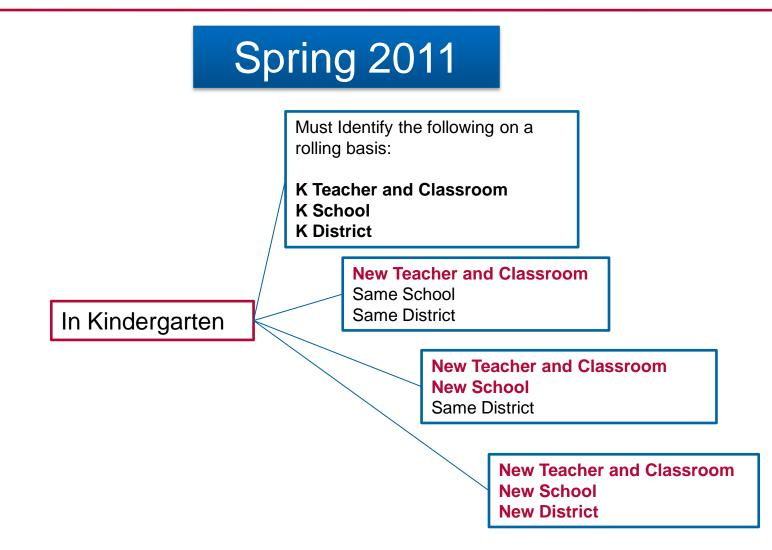




Sample Tracking

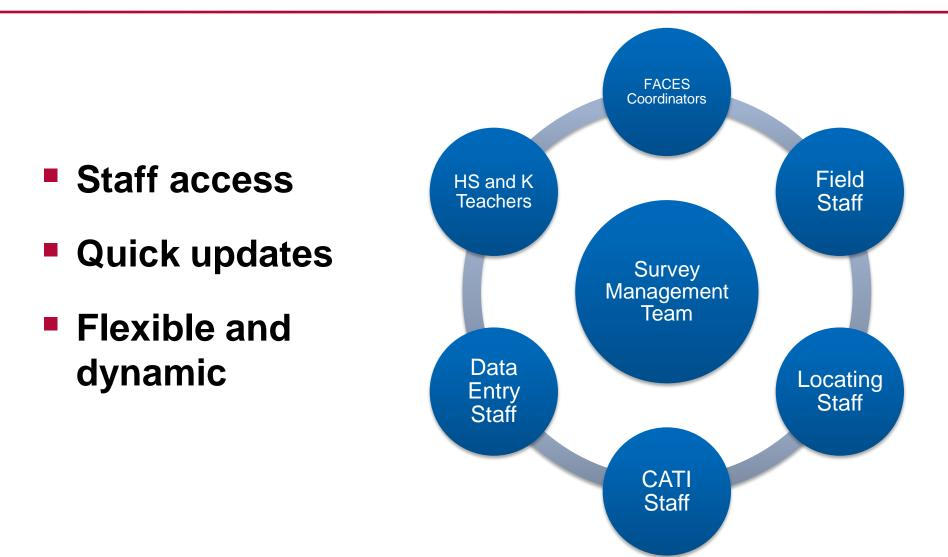


Sample Tracking





Needs







The Survey Management System (SMS)

Controls sample releases

- Load files for multiple entities
- Field management documents
- Enables survey staff to assign cases to interviewers
- Manages changing relationships among entities
 - Manages case status of all data collection instruments throughout field period
 - Identifies and alerts survey staff to potential changes
 - Designed to facilitate updates to multiple-entity relationships





The Survey Management System (cont.)

- Manages respondent payments for parents and teachers
- Extensive reporting capabilities
 - Report library includes detailed daily status reports, rosters, locating, field interviewer productivity
 - Used by project staff from survey director to field managers to monitor progress





Reports for Tracking Progress

				- F/	ACES	20	09 2	umma	aiy r	cepoi	it Sh	тшş	y 20	TT -					
	_					Chil	d		F	Parent Inte	erview				Т	eacher	Child Ra	iting	
		sample elease	inelig	eligible sample	N	%	% of elig	N	%	<u>C/</u> N	<u>\TI</u> %	<u>CA</u> N	<u>.PI</u> %	<u>(W</u> N	<u>eb</u> %	<u>Hard</u> N	<u>Сору</u> %	N	%
Crinty Svcs	3 4	39 29	13 5	26 24	25 19	88.0 88.0	96.2 79.2	17 18	65.4 75.0	17 18	65.4 75.0	0 0		25 0	96.2	0 0		25 0	96.2
Human Svēs	3 4	18 38	3 10	15 28	13 12	58.1 58.1	86.7 42.9	10 13	66.7 46.4	10 13	66.7 46.4	0 0		15 2	100.0 7.1	0 0		15 2	100.0 7.1
Children's Svcs	3 4	29 19	11 4	18 15	18 10	84.8 84.8	100.0 66.7	14 11	77.8 73.3	14 11	77.8 73.3	0 0		16 2	88.9 13.3	2 0	11.1	2 8 2	100.0 13.3
Crinty Svcs	3 4	39 21	18 1	21 20	21 16	90.2 90.2	100.0 80.0	16 16	76.2 80.0	16 16	76.2 80.0	0 0		10 4	47.6 20.0	0 0		10 4	47.6 20.0
Human Svēs	3 4	49 18	33 0	16 18	16 15	91.2 91.2	100.0 83.3	8 14	50.0 77.8	8 14	50.0 77.8	0 0		15 0	93.8	0 0		15 0	93.8
Children's Svcs	3 4	28 14	18 2	10 12	9 10	86.4 86.4	90.0 83.3	8 9	80.0 75.0	8 9	80.0 75.0	0 0		0 1	8.3	0 0		0 1	8.3
Human Svös	3 4	43 11	16 1	27 10	26 3	78.4 78.4	96.3 30.0	14 4	51.9 40.0	14 4	51.9 40.0	0 0		24 2	88.9 20.0	0 0		2 8 2	88.9 20.0
3/7/2011		395	135	260	213	81.9	81.9	172	66.2	172	66.2	0	0.0	116	44.6	2	0.8	118	45.4

FACES 2009 Summary Report Spring 2011



Reports for Tracking Progress

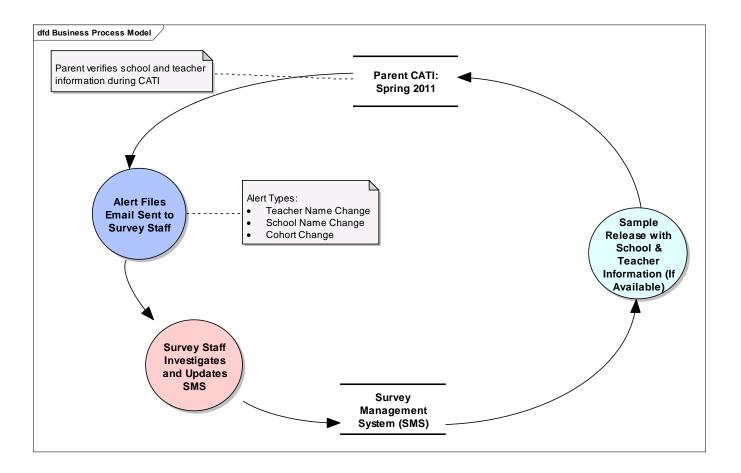
FACES 2009 Child Instruments Detailed Spring 2011

Week of: 3/21/11					Child A	ssessmei	nt	Pare Inter		Teacher Child Report	
ID		Name	Grade	Cohort	Sample Size	Compl N	ete %	Comp N	lete %	Comp N	lete %
Development, Inc.					42	0	0.0	19	45.2	0.00	0.0
					5	0	0.0	0	0.0	0	0.0
					5	0	0.0	0	0.0	0	0.0
1015419	Jose		к	4	530			530		510	
1015421	Brayan		ĸ	4	530			530		000	
1015397	Patrick		К	4	000			000		510	
1015256	Aleily		К	4	510			510		000	
1015416	Nelson		ĸ	4	000			000		000	





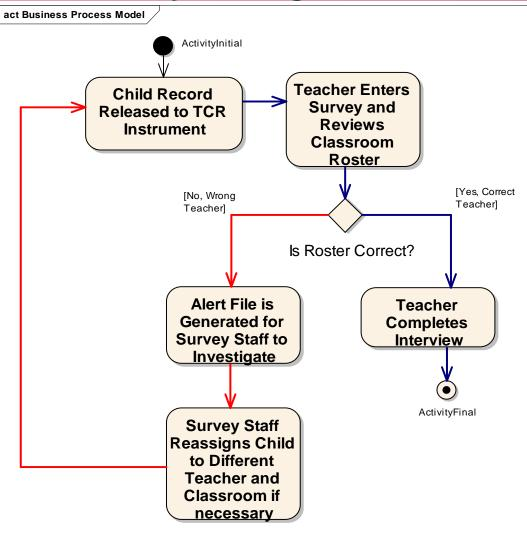
Tracking Child Mobility Through Parent Survey





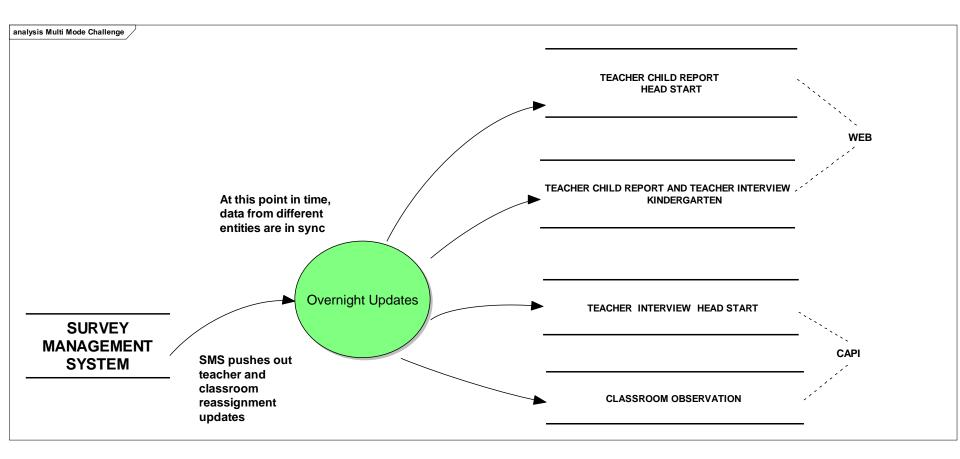


Tracking Child Mobility Through TCR Interview





The Multimode Challenge Expedited Reassignment of Relationships







SMS Role After Data Collection Ends

- Final status resolution among entities for each child
- Status code reconciliation to verify delivery of all relevant data
- Updated information serves as the starting point for next round of data collection





Conclusion

- System Design Benefits
 - Quick resolution of data issues
 - Increased efficiencies and reduced field costs
 - Better data management from start to finish





For More Information

Please contact:

- Annalee Kelly
 - <u>akelly@mathematica-mpr.com</u>
- Jennifer McNulty
 - jmcnulty@mathematica-mpr.com
- www.mathematica-mpr.com
- www.acf.hhs.gov/programs/opre/hs/faces



