ECON 101: An Overview of Census Economic Data and Data Tools

U.S. Census Bureau

Presented by: Adam Grundy






Meet Your Presenter

Adam Grundy:

- Supervisor in the Data User and Trade Outreach Branch
- Leads the ECON Outreach Working Group
- Maintains an online calendar for the Economic Directorate
- Writes several articles for the America Counts series
- Former President of the General Workforce Advisory Board
- Has a bachelor's degree in Human Studies and a certification in elementary education

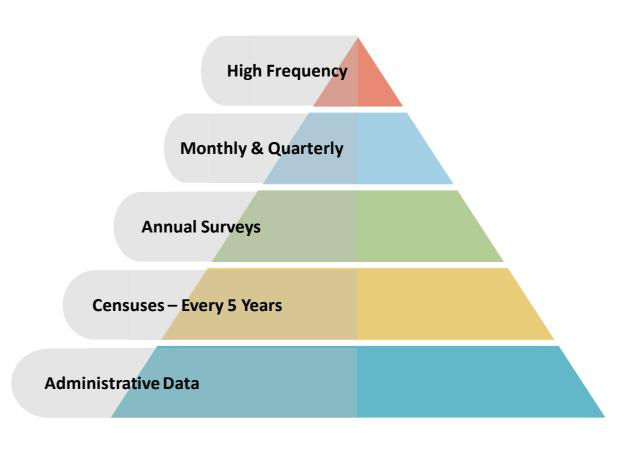




Programs

Census Bureau economic programs are a key source for official statistics:

- NEW High Frequency data
- Monthly and quarterly small sample surveys provide the most TIMELY data available
- Annual surveys have larger samples and provide the most up-to-date <u>TREND</u> data available
- Every 5 years, the Censuses measure all businesses and governments and provide the most
 COMPREHENSIVE data available
- Plus, <u>FOUNDATIONAL</u> administrative data from the Business Register to supplement or produce additional economic products





These programs set the standard for U.S. economic statistics, and are fueled by the data provided by businesses and governments

What Topics Are Available?

NAICS (North American Industry	NAICS Hierarchy		
Classification System)	Level	Code	Description
 Our primary data dimension 			
 Establishments (vs. Companies, Firms, etc.) 	Sector	51	Information
Our collection/tabulation level	Subsector	515	Broadcasting (except Internet)
 Employers (vs. Nonemployers) 			
 Most programs only cover employer businesses 	Industry Group	5151	Radio and Television Broadcasting
 Nonemployers: self-employed individuals 	Industry	51511	Radio Broadcasting
 U.S. Code Title 13 and 26 protects business privacy and confidentiality 	U.S. Industry	515112	Radio Stations



Where do these data come from?





County Business Patterns

This program covers Employer Businesses in the U.S.

Nonemployer Statistics

This program covers Nonemployer Businesses (self-employed persons) in the U.S.

Annual Business Survey

This survey covers Employer Businesses in the U.S. and includes business owner data.

Economic Census

The official five-year measure of American businesses providing comprehensive statistics at the national, state, and local levels.

What is County Business Patterns?





- ✓ This program covers Employer Businesses in the U.S.
- ✓ Is published annually
 - ✓ Latest data available (as of March 2024) is for calendar year 2021
 - ✓ 2021 data were released on April 27, 2023
- ✓ Includes statistics on the number of establishments, employment, and annual payroll for nearly every 2- thru 6-digit NAICS code
- ✓ Data are published at the national, state, metro area, county, congressional district, and ZIP Code levels
 - ✓ CBP also covers the 5 US territories
- ✓ Data are also shown by employment size of the establishment and by Legal Form of Organization
- ✓ Other facts about CBP:
 - ✓ See https://www.census.gov/programs-surveys/cbp.html for more information about this program

What is Nonemployer Statistics?





- This program covers Nonemployer Businesses (self-employed persons) in the U.S.
- Is published annually
 - Latest data available (as of March 2024) is for calendar year 2020
 - 2021 data will be released on March 14,
 2024
- Includes statistics on the number of firms and revenue for most 2- thru 6-digit NAICS codes
- Data are published at the national, state, metro area, and county levels
 - NES does not cover the 5 US territories
- Data are also shown by revenue size of the firm and by Legal Form of Organization
- Other facts about NES:
 - See https://www.census.gov/programs-surveys/nonemployer-statistics.html for more information about this program

What is the Annual Business Survey?



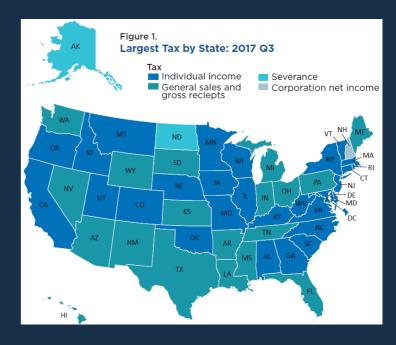


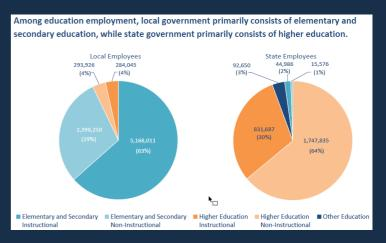
- This program covers Employer Businesses in the U.S.
- Is published annually
 - Latest data available (as of March 2024) is for calendar year 2022
 - 2023 "First Look" data was recently released on January 25, 2024
- Includes statistics on the number of firms, employment, annual payroll, and sales, shipments, receipts, or revenue for nearly every 2- thru 4-digit NAICS code
- Data are published at the national, state, county, and place levels
 - Nation and state: full NAICS; County and place: just NAICS 00
 - ABS does not cover the 5 US territories
- Data are also shown by race, ethnicity, gender, and veteran status of the business owner and by other characteristics of the business and the owner
- Other facts about ABS:
 - See https://www.census.gov/programs-surveys/abs.html for more information

Public Sector (Governments)

- 5 surveys that provide economic statistics about state and local governments
- Serve as public-sector counterpart to private sector data
- Response is voluntary
- Virtually no confidentiality restriction data is public record
- Core Program Content
 - Organization and Structure
 - Government Employment
 - Government Finances
- Released on Excel files, and other Census tools

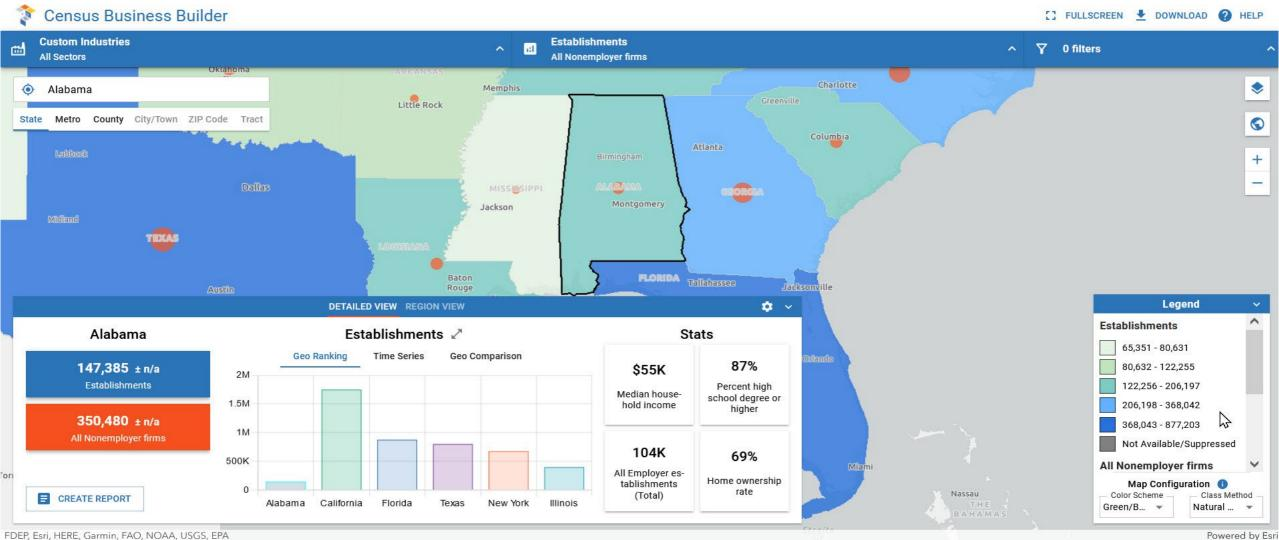






Census Business Builder

ACS Data in Action: Opening a Business in Alabama





Custom Industries is comprised of:

Total for all sectors

Table of Contents 🖍

Contents

Мар

Consumers/Residents

Demographic Characteristics

Socioeconomic Characteristics

Housing Characteristics

Business Summary

Employer Businesses

Business Revenue

Nonemployer Businesses

Workforce

Quarterly Businesses

Building Permits

Business Comparison

Businesses Totals

Key Ratios

Contents

What will I find in this report?

My Customers

The Consumers/Residents section provides summarized demographic information for Alabama. This information provides a snapshot of the makeup of the community of potential customers in the area.

Business Summary

The Business Summary section provides summarized statistics about Custom Industries businesses in Alabama. This information provides insight into the volume, finance, and diversity of ownership of the businesses in the area.

Business Comparison

The Business Comparison section provides tables of juxtaposed information for businesses across all sectors in Alabama. These tables provide a rapid way to compare and contrast data across industries in the area.

Consumer Spending

The Consumer Spending section provides a high-level overview of the spending patterns of consumers in Alabama.

Map

Establishments and All Nonemployer firms in Alabama

Norfolk

Establishments





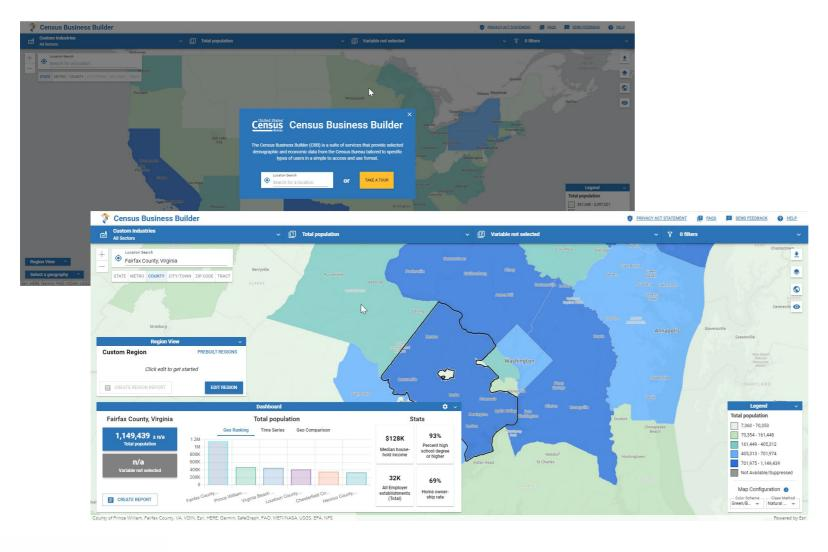
Demo

Live Demo on Obtaining Relevant Business Data





Census Business Builder 5.4



Guiding Principles

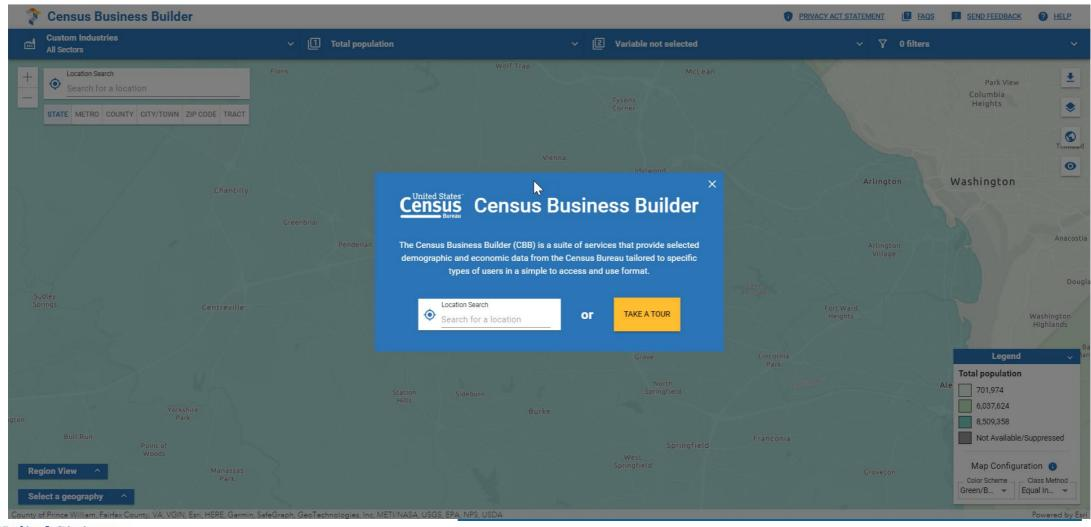
- Easy to use
- Customer focused
- Provide access to Census data and more
 - BLS, USDA, & third party
- Leverage existing Census investments
 - Esri, API
- Use latest technology
 - Cloud
- Provide for free

CBB Home Page

https://www.census.gov/data/data-tools/cbb.html



Census Business Builder 5.4

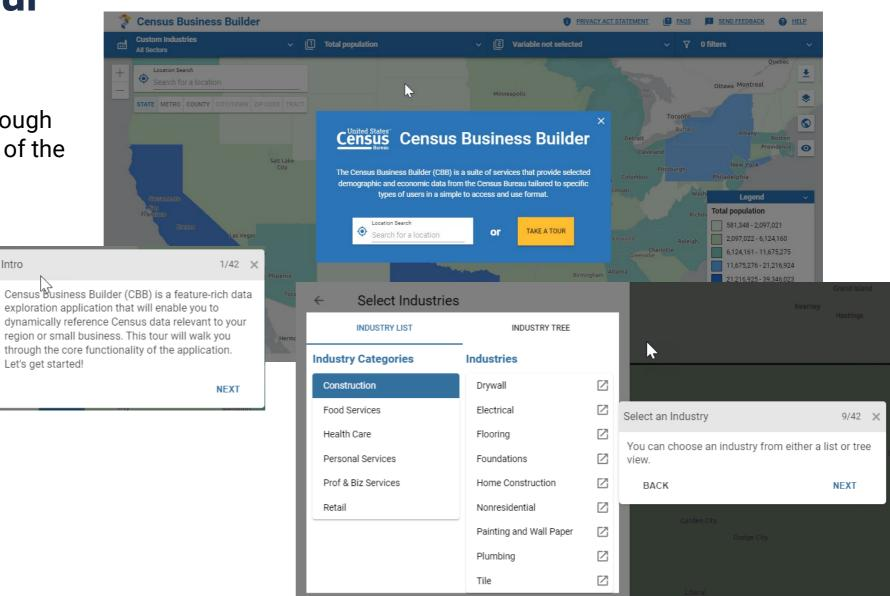




CBB 5.4 - Tour

 Tour will walk you through the core functionality of the application

Intro

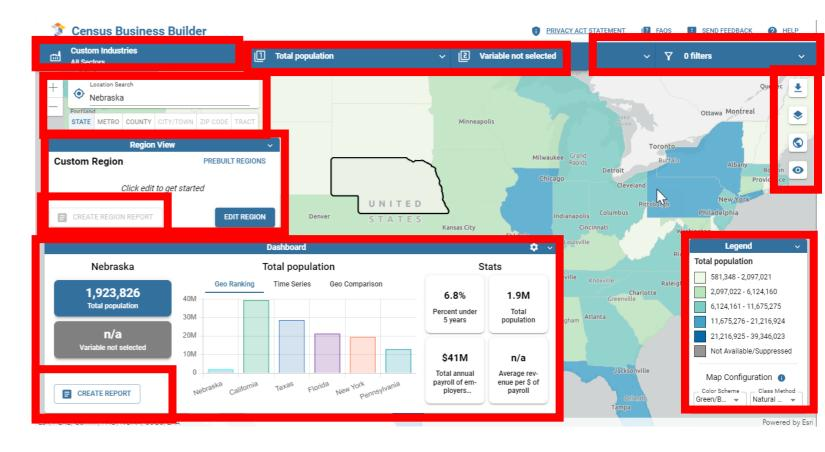




CBB 5.4 – Key Features

Map page

- Dashboard
- Region View
- Geographic Levels
- Industry Cluster
- Map Variables options
- Filter Menu
- Map Buttons
- Map Legend
- Reports





CBB 5.4 – Reports

Percent Black or African American

Percent American Indian and Alaska Native

 $These \ data \ are \ subject \ to \ sampling \ and \ non-sampling \ errors. \ See \ \underline{Methodology} \ on \ the \ ACS \ Home \ Page \ for \ more \ information \ and \ subject \ for \ more \ information \ for \ more \ more \ information \ more \ more \ more \ for \ more \$

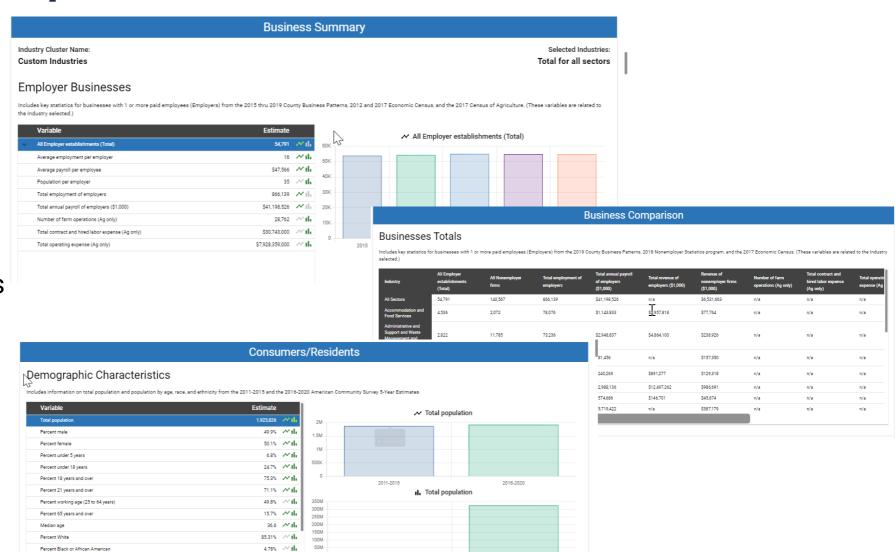
0.88% 2/16

2.40% A.d.

Nebraska

Reports

- Report sections, interactive charts, customizing, and bookmarking
- Single or multigeography reports



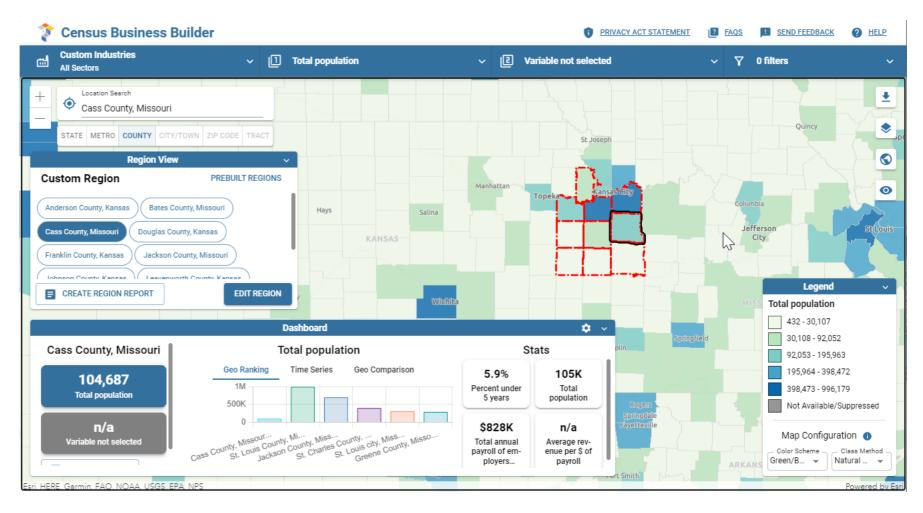
U.S.



CBB 5.4 - Region Builder

Multiple options to build a region

- Option #1: build region of 2+ geographies of the SAME TYPE
- Option #2: build a
 Region of 2 or more
 geographies of 2 OR
 MORE types
- Option #3: build a Region using Prebuilt Regions





CBB: Data Sources

- Demographic, socioeconomic, and housing data from the American Community Survey
- Business data from the County Business Patterns, Nonemployer Statistics, Economic Census, and Survey of Business Owners
- Imports and Exports data from the International Trade program
- Workforce data from the Quarterly Workforce Indicators
- Building Permits data from the Building Permits Survey
- Your own data (via Excel file upload feature)
- Consumer Spending data from Esri
- Agriculture data from the Census of Agriculture (USDA)
- Employment and related data from the Bureau of Labor Statistics (BLS) Quarterly Census of Employment and Wages (QCEW)



		Primary Consumer	Category L ERS/RESIDENTS BUSINESSES (ANNUAL) BUSINESSES (QUARTERLY) WORKFORCE	
		BUILDING F		
Secondary Category				
		EMPLOYER		
		Data Varia	iables	
		~ C	All Employer establishments (Total)	
		C	Total employment of employers	
		C	Total annual payroll of employers (\$1,000)	
		С	Total revenue of employers (\$1,000)	
		С	Percent Minority-owned employer firms	
		C	Percent White-owned employer firms	
		C	Percent Black-owned employer firms	
			nsy not be available for all industries and areas to protect the privacy of individual companies or because the data have not been includes key information that you can use to better understand your market. To learn more, see www.census.gov and bis, https://www.census.gov and bis, https://www.census.gov and bis, https://www.census.gov and	

DEMO of Census Business Builder

Go to:

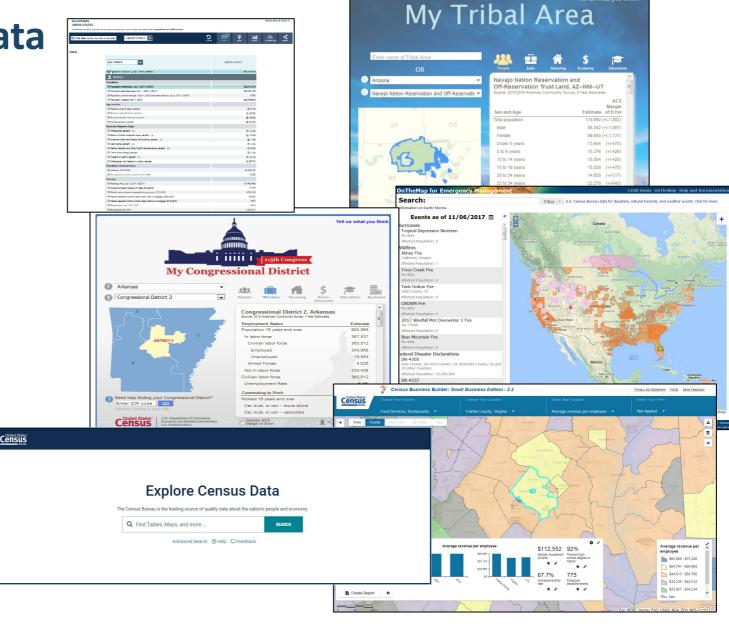
<u>cbb.census.gov</u>; or scan QR code →





Selected Ways to Access Data

- QuickFacts
- My Congressional District
- My Tribal Area
- OnTheMap for Emergency Management
- Census Business Builder
- TIGER/Line Shapefiles w/ Selected Demographic Data
- Application Programming Interface (API)
- COVID-19 Data Hub
- data.census.gov





DEMO of My Community Explorer (MCE)

Go to:

https://experience.arcgis.com/experience//13a111e06ad242fba0fb62f25199c7dd/; Code Or scan QR Code





Get in Touch with Us

Adam Grundy
U.S. Census Bureau
Data User and Trade Outreach Branch
Adam.P.Grundy@census.gov
301-763-7592

