State-Level Analysis of Living Arrangements of Grandparents and Grandchildren and Excess Mortality Early in the COVID-19 Pandemic

Lydia Anderson, MA and Clayton Buck, MA

United States Census Bureau

Social, Economic, and Housing Statistics Division



This poster is released to inform interested parties of ongoing research and to encourage discussion. Any views expressed are those of the authors and not those of the U.S. Census Bureau. The U.S. Census Bureau has reviewed this data product for unauthorized disclosure of confidential information and approved the disclosure avoidance practices applied to this release. Data Management System (DMS) number: **P-001-000001262**, Disclosure Review Board (DRB) approval number: **CBDRB-FY23-SEHSD003-037**.

Introduction

- The population of the United States is aging
 - Compared to proportions in general population:
 - Underrepresentation of all racial and ethnic groups other than non-Hispanic White
 - Overrepresentation of non-Hispanic White group
 - He, Goodkind, and Kowal 2016; Carr 2019; Ellis and Simmons 2014
- Trends in grandparent/grandchild co-residence vary by racial and ethnic group and by geographic location in the United States
 - Roberts et al. 2018; Ellis and Simmons 2014



Data and Methods

- Data
 - 2019 and 2021 American Community Survey, 1-year estimates
 - Centers for Disease Control and Prevention COVID-19 Excess Deaths Associated with COVID-19
- Methods
 - State-level OLS regression models
 - Dependent variables (percentage-point change from 2019 to 2021):
 - Grandparents living with grandchildren
 - Grandparents responsible for grandchildren
 - Grandparents responsible for grandchildren for <1 year
 - Independent variable: percent excess mortality from week ending on April 4, 2020 through the week ending on June 31, 2021
 - Separate models by race and Hispanic origin



Summary of Descriptive Statistics

• LOWER IN 2021 COMPARED TO 2005:

% of grandparents living with grandchildren <18 for all racial/ethnic groups except non-Hispanic White



OLS Regression Results

Dependent Variable (all are the percentage-point change from 2019 to 2021).	Results
Grandparents living with grandchildren	 Percent excess mortality was not significant for any group. Negative association for percentage of households in poverty for all coresident grandparents and Non-Hispanic Black grandparents (marginally significant).
Grandparents responsible for grandchildren	 Negative association for percent excess mortality for Hispanic grandparents. Positive association for percentage of households in poverty and percent employed in essential occupations (marginally significant) for Hispanic grandparents.
Grandparents responsible for grandchildren for less than 1 year	 Positive association for percent excess mortality for Hispanic grandparents. Positive association for households in poverty for Hispanic grandparents.



Significant at p<0.05 unless otherwise stated; marginally significant p<0.10.

Source: U.S. Census Bureau, 2019 and 2021 American Community Survey, 1-year estimates; Centers for Disease Control and Prevention, COVID-19 Excess Deaths Associated with COVID-19.

Thank you!

Lydia Anderson

Clayton Buck

Fertility and Family Statistics Branch

Social, Economic, and Housing Statistics Division

U.S. Census Bureau

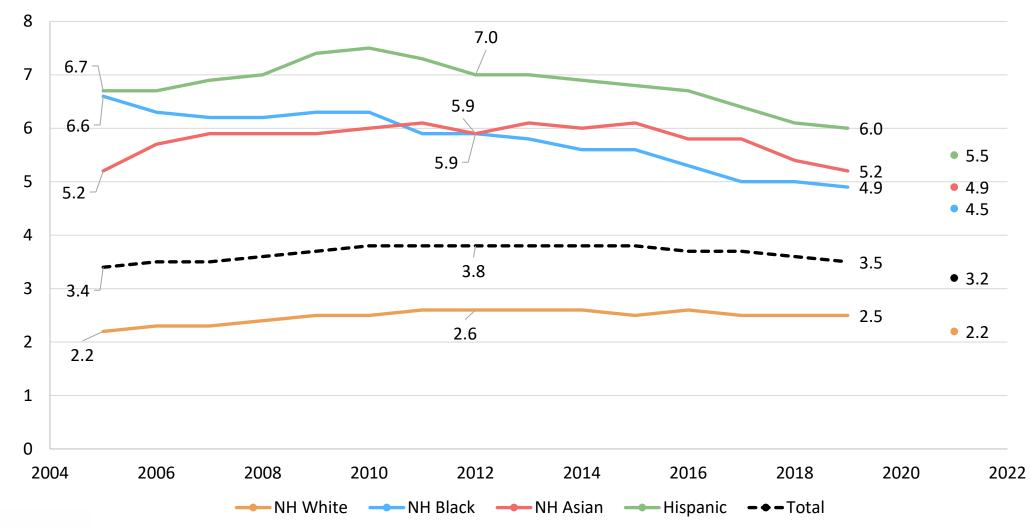


lydia.r.anderson@census.gov

clayton.buck@census.gov

301-763-2416



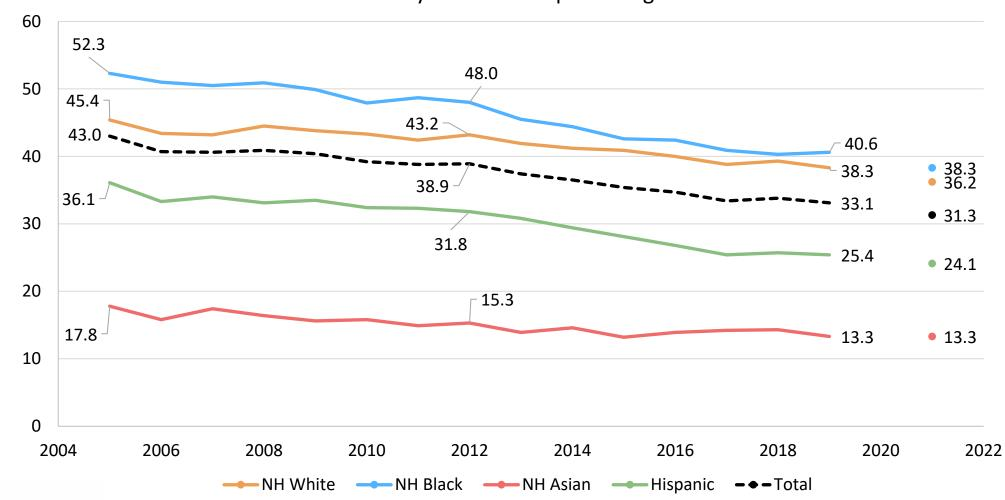


Percentage of Adults Aged 30 and Over Living with Grandchildren Under 18 by

Race and Hispanic Origin: 2005-2021



Source: U.S. Census Bureau, 2005-2019 and 2021 American Community Survey, 1-year estimates. Note: As a result of disruptions to data collection stemming from the COVID-19 pandemic, the standard 2020 American Community Survey (ACS) 1-year estimates <u>were not released</u>.

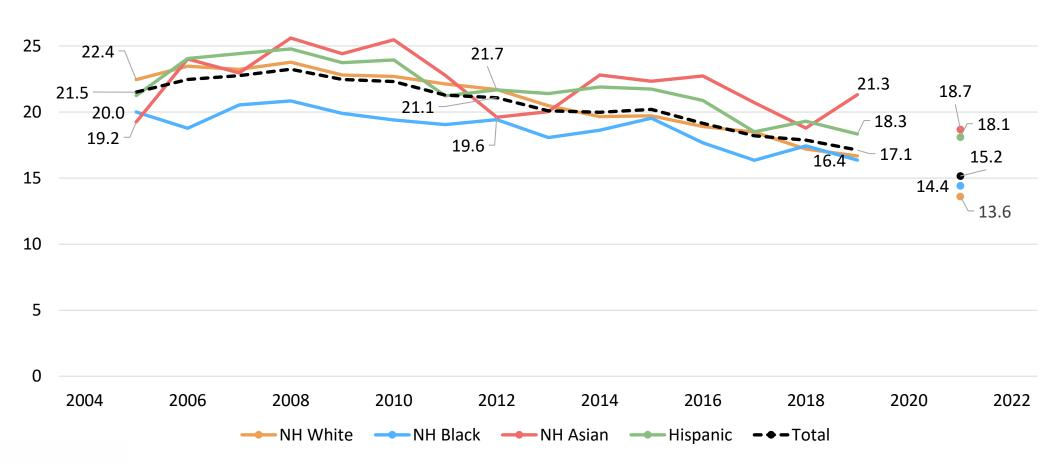


Percentage of Grandparents Who Are Responsible for Their Coresident Grandchildren Under 18 by Race and Hispanic Origin: 2005-2021



Source: U.S. Census Bureau, 2005-2019 and 2021 American Community Survey, 1-year estimates. Note: As a result of disruptions to data collection stemming from the COVID-19 pandemic, the standard 2020 American Community Survey (ACS) 1-year estimates <u>were not released</u>.

Percentage of **Coresident Grandparents Responsible for Their Grandchildren Under** 18 for Less than One Year by Race and Hispanic Origin: 2005 - 2021





30

Source: U.S. Census Bureau, 2005-2019 and 2021 American Community Survey, 1-year estimates. Note: As a result of disruptions to data collection stemming from the COVID-19 pandemic, the standard 2020 American Community Survey (ACS) 1-year estimates were not released.