Introduction to Veteran Statistics from the U.S. Census Bureau

August 2014

Social, Economic, and Household Statistics Division



Decennial Census History

1790-1930

Census: one form to all households

1940-2000

<u>Census</u>: short form (100% enumeration), long form (sample of 1 in 6 households)

2000

American Community Survey: large-scale demonstration

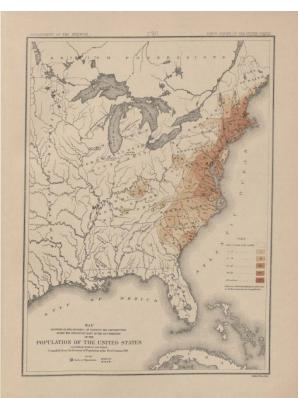
2005-present

American Community Survey*: full implementation in all counties

2010

Census: short form only (stateside)

http://www.census.gov/history/pdf/cff4.pdf



*Includes Puerto Rico Community Survey



History of Veteran Questions Decennial Census

The first data on veterans to be published by the U.S. government were based on an inquiry in the **1840** census which asked the name, age, and place of residence of pensioners of the Revolutionary War

Veteran status questions were asked in every decennial census from 1910 to 2000, with the exception of 1920

Prior to 1980, the veteran status questions were asked of all <u>males</u> 14 years and older

Starting in 1980, the veteran status questions were asked of all *individuals* 15 years and older





Questionnaire Wording Changes 1960 to 1990 Censuses

	Attachment 1: Census Questions Pertaining to Veteran Status, 1960 to 1990									
	1960	1970	1980	1990						
9	P35. If this is a man Has he ever served in the Army, Navy, or other Armed Forces of the United States? Yes No If Yes, Was it during: Korean War Y N World War II Y N World War II Y N Any other time Y N	 P26. If this is a man a. Has he ever served in the Army, Navy or other Armed Forces of the United States? Yes No b. If Yes, was it during: O Vietnam Conflict O Korean War O World War II O World War I O Any other time 	 P18a. Is this person a veteran of active-duty military service in the Armed Forces of the United States? If service was in National Guard or Reserves only, see instruction guide. Yes No b. Was active-duty military service during: O May 1975 or later O Vietnam Era O Feb 1955-July 1964 O Korean Conflict O World War II O World War I O Any other time 	 P17a. Has this person every been on active- duty military service in the Armed Forces of the United States or ever been in the United States military Reserves or the National Guard? If service was in the Reserves or National Guard only, see instruction guide. O Yes, now on active duty O Yes, on active duty in past but not now O Yes, service in Reserves or National Guard only O No b. Was active-duty military service during: O Sept 1980 or later O May 1975-Aug 1980 O Vietnam Era O Feb 1955-July 1964 O Korean Conflict O World War II O World War I O Any other time 						



Census 2000

Veteran Status Period of Military Service Years of Service

 a. Has this person ever served on active duty in the U.S. Armed Forces, military Reserves, or National Guard? Active duty does not include training for the Reserves or National Guard, but DOES include activation, for example, for the Persian Gulf War. Yes, now on active duty Yes, on active duty in past, but not now No, training for Reserves or National Guard only → Skip to 21 No, never served in the military → Skip to 21 	 b. When did this person serve on active duty in the U.S. Armed Forces? Mark X a box for EACH period in which this person served. April 1995 or later August 1990 to March 1995 (including Persian Gulf War) September 1980 to July 1990 May 1975 to August 1980 Vietnam era (August 1964—April 1975) February 1955 to July 1964 Korean conflict (June 1950—January 1955) World War II (September 1940—July 1947) Some other time
Veterans are individuals who served on active duty in the U.S. Armed Forces.	 c. In total, how many years of active-duty military service has this person had? Less than 2 years 2 years or more



American Community Survey What is it?

Part of the decennial census program

Large-scale annual survey with a current sample of about 3.5 million (1 in 38) household addresses every year

Questionnaires are mailed to approximately 295,000 addresses a month across the United States

ACS is a mandatory survey

ACS serves the nation by providing a consistent and cohesive collection of population, social, housing, and economic characteristics that are comparable across all U.S. geographies

https://www.census.gov/acs/www/Downloads/ACS_Information_Guide.pdf



American Community Survey How is it different from a census?

The decennial census **counts the population** to support apportionment and redistricting

The ACS supplements this information with annually updated **estimates** on the nation's **population and housing characteristics**

The purpose of the ACS is not to count every person in a community or town but rather, to provide a portrait of the community's characteristics



Why Do We Ask? Veteran Status and Period of Service

Title 13 of the U.S. Code provides the current legal authority for collecting all American Community Survey data

Meeting Federal Needs

 Used primarily by the Department of Veterans Affairs to measure the needs of veterans and to evaluate the impact of veterans' programs dealing with education, employment, and health care

Community Benefits

- Budgeting and program planning for medical services and nursing homes for veterans
- Planning locations and sizes of veterans' cemeteries
- Determining segments of population who may not be receiving needed medical services
- Allocating funds for employment and job training programs for veterans



Why Do We Ask? Service-Connected Disability Status and Rating

Title 13 of the U.S. Code provides the current legal authority for collecting all American Community Survey data

Meeting Federal Needs

 Used by the Department of Veterans Affairs (VA) to measure a veteran's service-connected disability compensation entitlement status. This information will improve VA's ability to accurately anticipate the need for VA care and its associated cost

Community Benefits

- VA medical centers and their associated outpatient clinics would use these data to measure key determinants of the demand for VA care
- Data on service-connected disability ratings would allow VA medical centers (and their regional networks) to engage in meaningful local area planning that accounts for expectations of the future demand for VA care



History of Veteran Questions American Community Survey

For the 1999 to 2002 ACS, the veteran status question matched Census 2000

In 2003, several changes were made:

- The "on active duty in the past" category was split into two groups to aid in VA research into veteran migration
- The most recent period of service category was changed to reflect the era that began after the events of September 11, 2001
- Some wartime dates were revised to match Title 38, U.S. Code

In 2008, new content about service-connected disability was added to the questionnaire

In 2013, the veteran status question was simplified and the periods of military service categories were collapsed

For more information on the 2008 and 2013 changes: <u>http://www.census.gov/topics/population/veterans/working-papers.html</u>



American Community Survey Veteran Status

Question wording 2003 to 2013

26 Has this person ever served on active duty in the U.S. Armed Forces, military Reserves, or National Guard? Active duty does not include training for the Reserves or National Guard, but DOES include activation, for example, for the Persian Gulf War.
Yes, now on active duty
Yes, on active duty during the last 12 months, but not now
Yes, on active duty in the past, but not during the last 12 months

- No, training for Reserves or National Guard only → SKIP to question 28a
- No, never served in the military \rightarrow SKIP to question 29a

Question wording 2013 and later

Has this person ever served on active duty in the U.S. Armed Forces, Reserves, or National Guard? Mark (X) ONE box.



Never served in the military \rightarrow SKIP to question 29a

Only on active duty for training in the Reserves or National Guard → SKIP to question 28a

Now on active duty

On active duty in the past, but not now

http://www.census.gov/acs/www/methodology/questionnaire_archive/



American Community Survey Period of Military Service

Question wording 2003 to 2013

2	U.S	en did this person serve on active duty in the . Armed Forces? Mark (X) a box for EACH period which this person served, even if just for part of the od.	¢		U.	nen did this person serve on active duty in the S. Armed Forces? Mark (X) a box for EACH period which this person served, even if just for part of the riod.
		September 2001 or later				September 2001 or later
		August 1990 to August 2001 (including Persian Gulf War)				August 1990 to August 2001 (including Persian Gulf War)
		September 1980 to July 1990		┦	> [May 1975 to July 1990
		May 1975 to August 1980				Vietnam era (August 1964 to April 1975)
		Vietnam era (August 1964 to April 1975)		┦	>[February 1955 to July 1964
		March 1961 to July 1964				Korean War (July 1950 to January 1955)
		February 1955 to February 1961				January 1947 to June 1950
		Korean War (July 1950 to January 1955)				World War II (December 1941 to December 1946)
		January 1947 to June 1950				November 1941 or earlier
		World War II (December 1941 to December 1946)		'		
		November 1941 or earlier				

Wartime dates are defined in Title 38 U.S. Code.

Question wording 2013 and later



American Community Survey

Service-Connected Disability Status and Rating

Question wording 2008 and later

Doe disa	oes this person have a VA service-connected sability rating?							
	Yes (such as 0%, 10%, 20%, , 100%)							
\Box	No → SKIP to question 29a							
	at is this person's service-connected ability rating?							
	0 percent							
\Box	10 or 20 percent							
\Box	30 or 40 percent							
\Box	50 or 60 percent							
	70 percent or higher							
	disa							

The years of service question from Census 2000 was deleted to make room for this new question in 2008.





Prior to the 2010 Census, decennial censuses included two types of questionnaires:

- A short form on which most people were enumerated and that counted the population and asked only a few basic questions.
- A long form on which a <u>sample</u> of people were enumerated. In 2000, that sample was approximately 1 in 6 households. The long form gathered a wide range of information about demographic, economic, social, and housing characteristics and also included all of the questions asked on the short form.

With the publication of the first five-year ACS estimates in 2010 the Census Bureau met its goal of replacing the decennial census long form with the ACS since those estimates were designed to be comparable to the long form estimates produced following each decennial census.





Census 2010

Stateside

One of the shortest questionnaires in history Very close to the length and scope of inquiries asked in 1790

Everyone in the household answered seven questions:

- name
- gender
- race
- ethnicity
- whether they sometimes live somewhere else
- how many people live in the residence
- whether it is a house, apartment, or mobile home

http://www.census.gov/2010census/about/interactive-form.php





In addition to the 50 states and District of Columbia, the U.S. Census Bureau also conducts censuses and surveys in the U.S. territories

Census and survey operations are conducted in cooperation with the governments of the Island Areas and frequently include modifications to the questionnaires to help the local and federal governments better understand the populations being counted

The Island Areas include:

- U.S. Virgin Islands
- Commonwealth of the Northern Mariana Islands
- American Samoa
- Guam

The 2010 census of the Island Areas was a 100% enumeration of the population

Long-form questions, similar to those on ACS were asked, including the series on veteran status, period of service, and service-connected disability

http://www.census.gov/2010census/news/press-kits/island-areas/island-areas.html



How to Access Data

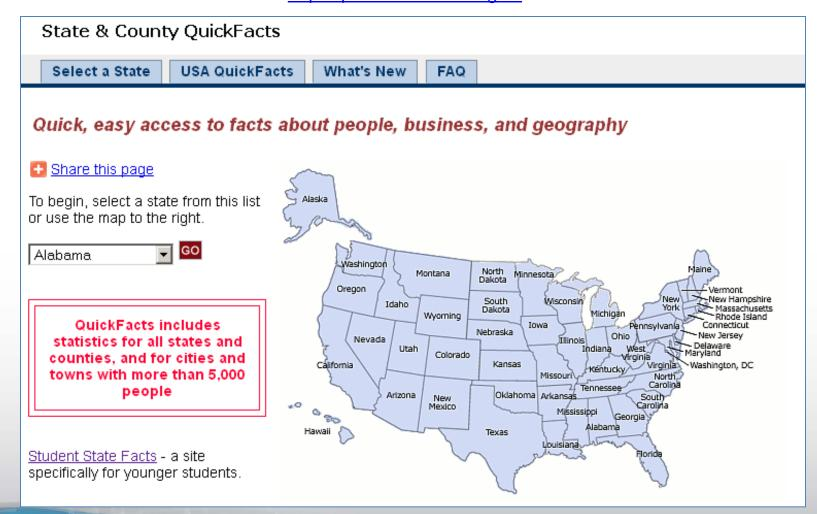
Statistics on the veteran population can be found in many of our online data tools:

- QuickFacts
- EasyStats
- My Congressional District
- American FactFinder
- DataFerrett
- Public Use Microdata Sample (PUMS)



QuickFacts

When to use: If you need an estimate of veterans in a state, county, or city http://guickfacts.census.gov/

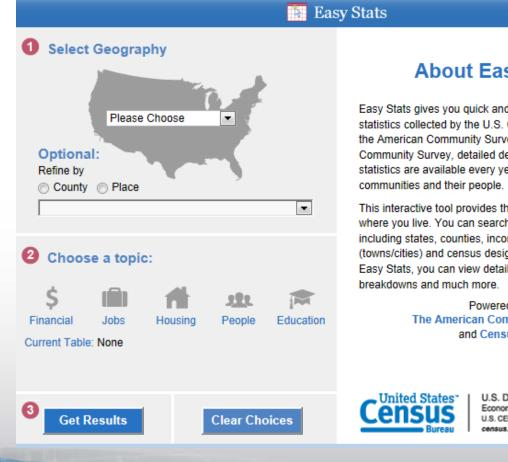




Easy Stats

When to use: If you need simple statistics about veterans by race and Hispanic origin for a county or place

http://www.census.gov/easystats/



About Easy Stats

</>

Easy Stats gives you quick and easy access to selected statistics collected by the U.S. Census Bureau through the American Community Survey. With the American Community Survey, detailed demographic and economic statistics are available every year for the nation's

This interactive tool provides the latest statistics about where you live. You can search different geographies including states, counties, incorporated places (towns/cities) and census designated places (CDP). With Easy Stats, you can view detailed racial, age and sex

> Powered by The American Community Survey and Census API

> > U.S. Department of Commerce Economics and Statistics Administration U.S. CENSUS BUREAU census.gov

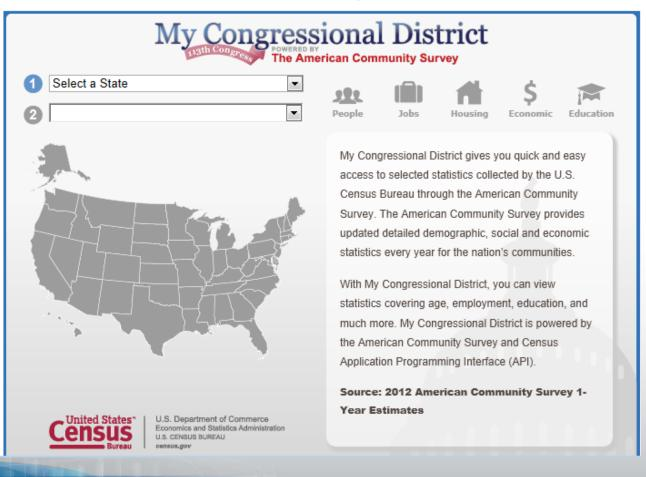


My Congressional District

When to use: If you need an estimate of how many veterans live in your

Congressional District

http://www.census.gov/mycd/





American FactFinder

When to use: If you need detailed demographic, social, or economic statistics about veterans in a specific geography

http://factfinder2.census.gov





ACS Population Thresholds for Data Products in American FactFinder

Estimated Population of Geographic Area	Type of ACS Estimates Released
65,000 or more	1-year, 3-year, 5-year
20,000 to 64,999	3-year, 5-year
Less than 20,000	5-year

http://www.census.gov/acs/www/guidance for data users/estimates/



American FactFinder Quick Link to the Most Recent Veterans Tables

http://www.census.gov/acs/www/guidance_for_data_users/subjects/

Click on "Veterans" in the list for social characteristics.

Table, File or Document Title	Dataset 🗘	About
SEX BY AGE BY VETERAN STATUS FOR THE CIVILIAN POPULATION 18 YEARS AND OVER	2012 ACS 1-year estimates	0
SEX BY AGE BY VETERAN STATUS FOR THE CIVILIAN POPULATION 18 YEARS AND OVER	2012 ACS 3-year estimates	0
SEX BY AGE BY VETERAN STATUS FOR THE CIVILIAN POPULATION 18 YEARS AND OVER	2012 ACS 5-year estimates	0
SEX BY AGE BY VETERAN STATUS FOR THE CIVILIAN POPULATION 18 YEARS AND OVER (WHITE ALONE)	2012 ACS 1-year estimates	0
SEX BY AGE BY VETERAN STATUS FOR THE CIVILIAN POPULATION 18 YEARS AND OVER (WHITE ALONE)	2012 ACS 3-year estimates	0
SEX BY AGE BY VETERAN STATUS FOR THE CIVILIAN POPULATION 18 YEARS AND OVER (BLACK OR AFRICAN AMERICAN ALONE)	2012 ACS 1-year estimates	0
SEX BY AGE BY VETERAN STATUS FOR THE CIVILIAN POPULATION 18 YEARS AND OVER (BLACK OR AFRICAN AMERICAN ALONE)	2012 ACS 3-year estimates	0
SEX BY AGE BY VETERAN STATUS FOR THE CIVILIAN POPULATION 18 YEARS AND OVER (AMERICAN INDIAN AND ALASKA NATIVE ALONE)	2012 ACS 1-year estimates	0
SEX BY AGE BY VETERAN STATUS FOR THE CIVILIAN POPULATION 18 YEARS AND OVER (AMERICAN INDIAN AND ALASKA NATIVE ALONE)	2012 ACS 3-year estimates	0
SEX BY AGE BY VETERAN STATUS FOR THE CIVILIAN POPULATION 18 YEARS AND OVER (ASIAN ALONE)	2012 ACS 1-year estimates	0
SEX BY AGE BY VETERAN STATUS FOR THE CIVILIAN POPULATION 18 YEARS AND OVER (ASIAN ALONE)	2012 ACS 3-year estimates	0
	SEX BY AGE BY VETERAN STATUS FOR THE CIVILIAN POPULATION 18 YEARS AND OVER SEX BY AGE BY VETERAN STATUS FOR THE CIVILIAN POPULATION 18 YEARS AND OVER SEX BY AGE BY VETERAN STATUS FOR THE CIVILIAN POPULATION 18 YEARS AND OVER SEX BY AGE BY VETERAN STATUS FOR THE CIVILIAN POPULATION 18 YEARS AND OVER SEX BY AGE BY VETERAN STATUS FOR THE CIVILIAN POPULATION 18 YEARS AND OVER (WHITE ALONE) SEX BY AGE BY VETERAN STATUS FOR THE CIVILIAN POPULATION 18 YEARS AND OVER (WHITE ALONE) SEX BY AGE BY VETERAN STATUS FOR THE CIVILIAN POPULATION 18 YEARS AND OVER (WHITE ALONE) SEX BY AGE BY VETERAN STATUS FOR THE CIVILIAN POPULATION 18 YEARS AND OVER (BLACK OR AFRICAN AMERICAN ALONE) SEX BY AGE BY VETERAN STATUS FOR THE CIVILIAN POPULATION 18 YEARS AND OVER (BLACK OR AFRICAN AMERICAN ALONE) SEX BY AGE BY VETERAN STATUS FOR THE CIVILIAN POPULATION 18 YEARS AND OVER (BLACK OR AFRICAN AMERICAN ALONE) SEX BY AGE BY VETERAN STATUS FOR THE CIVILIAN POPULATION 18 YEARS AND OVER (BLACK OR AFRICAN AMERICAN ALONE) SEX BY AGE BY VETERAN STATUS FOR THE CIVILIAN POPULATION 18 YEARS AND OVER (AMERICAN INDIAN AND ALASKA NATIVE ALONE) SEX BY AGE BY VETERAN STATUS FOR THE CIVILIAN POPULATION 18 YEARS AND OVER (AMERICAN INDIAN AND ALASKA NATIVE ALONE) SEX BY AGE BY VETERAN STATUS FOR THE CIVILIAN POPULATION 18 YEARS AND OVER (AMERICAN INDIAN AND ALASKA NATIVE ALONE) SEX BY AGE BY VETERAN STATUS FOR THE CIVILIAN POPULATION 18 YEARS AND OVER (ASIAN ALONE)	SEX BY AGE BY VETERAN STATUS FOR THE CIVILIAN POPULATION 18 YEARS AND OVER2012 ACS 1-year estimatesSEX BY AGE BY VETERAN STATUS FOR THE CIVILIAN POPULATION 18 YEARS AND OVER2012 ACS 3-year estimatesSEX BY AGE BY VETERAN STATUS FOR THE CIVILIAN POPULATION 18 YEARS AND OVER2012 ACS 5-year estimatesSEX BY AGE BY VETERAN STATUS FOR THE CIVILIAN POPULATION 18 YEARS AND OVER2012 ACS 1-year estimatesSEX BY AGE BY VETERAN STATUS FOR THE CIVILIAN POPULATION 18 YEARS AND OVER (WHITE ALONE)2012 ACS 1-year estimatesSEX BY AGE BY VETERAN STATUS FOR THE CIVILIAN POPULATION 18 YEARS AND OVER (WHITE ALONE)2012 ACS 3-year estimatesSEX BY AGE BY VETERAN STATUS FOR THE CIVILIAN POPULATION 18 YEARS AND OVER (BLACK OR AFRICAN AMERICAN ALONE)2012 ACS 1-year estimatesSEX BY AGE BY VETERAN STATUS FOR THE CIVILIAN POPULATION 18 YEARS AND OVER (BLACK OR AFRICAN AMERICAN ALONE)2012 ACS 1-year estimatesSEX BY AGE BY VETERAN STATUS FOR THE CIVILIAN POPULATION 18 YEARS AND OVER (BLACK OR AFRICAN AMERICAN ALONE)2012 ACS 1-year estimatesSEX BY AGE BY VETERAN STATUS FOR THE CIVILIAN POPULATION 18 YEARS AND OVER (BLACK OR AFRICAN AMERICAN ALONE)2012 ACS 1-year estimatesSEX BY AGE BY VETERAN STATUS FOR THE CIVILIAN POPULATION 18 YEARS AND OVER (AMERICAN INDIAN AND ALASKA NATIVE ALONE)2012 ACS 1-year estimatesSEX BY AGE BY VETERAN STATUS FOR THE CIVILIAN POPULATION 18 YEARS AND OVER (AMERICAN INDIAN AND ALASKA NATIVE ALONE)2012 ACS 3-year estimatesSEX BY AGE BY VETERAN STATUS FOR THE CIVILIAN POPULATION 18 YEARS AND OVER (AMERICAN INDIAN AND ALASKA NATIVE ALONE)2012 ACS 3-year estimatesSEX BY AGE BY VETERAN STATUS FOR THE CIVILIAN POPULATION 18 YEARS AND OVER (ASIAN ALONE)2012



American FactFinder

Tips for finding data products on veterans

ACS table types:

- B or C = base or collapsed table
- S = Subject table
- R = Ranking table
- GCT = Geographic comparison table
- DP or CP = data profile or comparison profile

Example:

B21001 SEX BY AGE BY VETERAN STATUS FOR THE CIVILIAN POPULATION 18 YEARS AND OVER

ACS topic identifiers:

"21" is the identifier for veterans



ACS Data Products Table Definitions

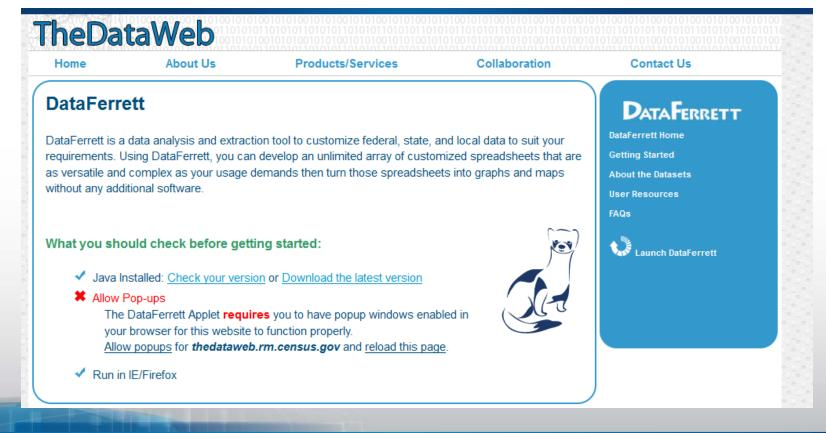
- Base (B) tables are our most detailed tables of estimates and are the base for our derived products.
- Collapsed (C) tables show less detail than the bases tables and are especially useful for smaller geographies that might not be able to populate enough of the cells in the base table to pass data quality filters.
- Subject (S) tables are derived products that cover multiple characteristics for a key topic and include estimates and percentages.
- **Ranking** (R) tables rank a single estimate for a key topic at the state-level.
- Geographic Comparison (GCT) Tables show a single estimate for a key topic at various geographies.
- Data Profiles (DP) are derived products that provide key estimates for multiple topic areas and include percentages.
- Comparison Profiles (CP) are similar to data profiles but compare key estimates to past years with significance testing.



DataFerrett

When to use: If you want to make custom tables of characteristics not found in published ACS data products and do not have access to statistical software <u>http://dataferrett.census.gov/</u>

> NOTE: ACS public-use microdata are only available for nation, state, and PUMAs. ACS summarized data (tabulations) are available for all geographies.





Public Use Microdata Sample (PUMS)

When to use: If you have access to statistical software packages and want to create custom tabulations not available through published ACS products http://www.census.gov/acs/www/data_documentation/pums_data/

NOTE: ACS public-use microdata are only available for nation, state, and PUMAs. Information about PUMAs: <u>http://www.census.gov/geo/reference/puma.html</u>

Am	erican Coi	nmunity Survey	/			
Main	About the Survey V	Guidance for Data Users V	Data & Docu	mentation v	Methodology V	Libra
 Data P 	eleases roduct Descriptions entation aphy	PUMS Data			//S Documentation pag	ge.
Downlo	adable data via FTP	PUMS Data 2000 - current		PUMS Data for A	ACS 1998	
Sampl About PUMS PUMS PUMS PUMS	ary File Use Microdata (PUMS) t PUMS 5 Data 6 Documentation 6 on DataFerrett 6 FAQs n Tabulations	Available through the America FactFinder website:2008-2012 ACS 5-year PUMS2010-2012 ACS 3-year PUMS2012 ACS 1-year PUMS2007-2011 ACS 5-year PUMS2009-2011 ACS 3-year PUMS2009-2011 ACS 1-year PUMS2011 ACS 1-year PUMS2006-2010 ACS 5-year PUMS2008-2010 ACS 3-year PUMS	n	Florida [EXE 32 Nebraska [EXE New York [EXE Ohio [EXE 495 Oregon [EXE 3 South Carolina Texas [EXE 1.4 PUMS Data for 4 Florida [EXE 33	224KB] 142KB] (EXE] 21KB] (EXE 372KB] MB] (CS 1997	
		2010 ACS 1-year PUMS		Nebraska (EXE		



Other sources of data on veterans available from U.S. Census Bureau

Current Population Survey

--Data available in DataFerrett

Veteran Supplement

Survey of Income and Program Participation --Data available in DataFerrett http://www.census.gov/programs-surveys/sipp/about.html

Survey of Business Owners

-- Tables available in American FactFinder

http://www.census.gov/econ/sbo/about.html



U.S. Census Bureau Resources

U.S. Census Bureau Veteran Statistics Webpage http://www.census.gov/hhes/veterans/

ACS Questionnaire Archive http://www.census.gov/acs/www/methodology/questionnaire_archive/

Other subjects included in the ACS http://www.census.gov/acs/www/guidance_for_data_users/subjects/

Table list for ACS, Census 2000, and Census 2010 Island Areas (next two slides)

YouTube videos on how to access PUMS in Data Ferrett http://www.census.gov/acs/www/data_documentation/public_use_microdata_sample/



American Community Survey Data Products	1-Year	3-Year	5-Yea
DETAILED TABLES:			
B21001 – Sex by Age by Veteran Status for the Civilian Population 18 Years and Over	Х	Х	
B21001A-I – Sex by Age by Veteran Status for the Civilian Population 18 Years and Over (race iterated tables)	Х	Х	
B21002 – Period of Military Service for Civilian Veterans 18 Years and Over	Х	Х	
B21003 – Veteran Status by Educational Attainment for the Civilian Population 25 Years and Over	Х	Х	
B21004 – Median Income in the Past 12 Months by Veteran Status by Sex for the Civilian Population 18 Years and Over with Income in the Past 12 Months	Х	Х	
B21005 – Age by Veteran Status by Employment Status for the Civilian Population 18 to 64 Years	Х	Х	
B21007 – Age by Veteran Status by Poverty Status in the Past 12 Months by Disability Status for the Civilian Population 18 Years and Over	Х	X	
B21100 – Service-Connected Disability-Rating Status and Ratings for Civilian Veterans 18 Years and Older	Х	Х	
COLLAPSED TABLES:			
C21001A-I – Sex by Age by Veteran Status for the Civilian Population 18 Years and Over (race iterated tables)	Х	Х	
C21005 – Veteran Status by Employment Status for the Civilian Population 18 to 64 Years	Х	Х	
C21007 – Age by Veteran Status by Poverty Status in the Past 12 Months by Disability Status for the Civilian Population 18 Years and Over	Х	Х	
C21100 – Service-Connected Disability-Rating Status for Civilian Veterans 18 Years and Older	Х	Х	
SUBJECT TABLES:			
S2101 – Veteran Status	Х	Х	
RANKING TABLES:			
R2101 – Percent of the Civilian Population 18 years and Over Who are Veterans	Х		
GCT2101 – Percent of the Civilian Population 18 years and Over Who are Veterans	Х	Х	
PROFILE TABLES:			
Note: Estimate and percentage of civilian veterans ONLY are included in the following profile tables.			
DP02 Data Profile—Social Characteristics Table	Х	Х	
CP02 Comparison Data Profile—Social Characteristics Table	X	Х	
S0201 Selected Population Profile	X	Х	



Decennial Census Data Products

			CENSUS	CENSUS 2010						
Table Title	Summary File 3 (US & Puerto Rico) I	File 4 (US &	Guam	Northern Mariana Islands	American Samoa	U U	Guam	Northern Mariana Islands	American Samoa	U.S. Virgin Islands
Armed Forces Status by School Enrollment by Educational Attainment by Employment Status for the Population 16 to 19 Years	P038									
Sex by Armed Forces Status by Veteran Status for the Population 18 Years and Over			PBG029	PBG029	PBG029	PBG025				
Sex by Age by Armed Forces Status by Veteran Status for the Population 18 Years and Over	P039	РСТ067	PCT035	PCT035	PCT035	РСТ031				
Sex by Age by Veteran Status for the Population 18 Years and Over							PCT037	PCT037	PCT037	РСТ033
Sex by Age by Armed Forces Status by Veteran Status for the Population 18 Years and Over (<i>race iterated tables</i>)	PCT066A- PCT066I									
Age by Armed Forces Status by Veteran Status for the Population 18 Years and Over			PBG028	PBG028	PBG028	PBG024	PBG028	PBG028	PBG028	PBG026
Period of Military Service for Civilian Veterans 18 Years and Over	P040	PCT068	PBG030	PBG030	PBG030	PBG026	PBG030	PBG030	PBG030	PBG028
Service-connected Disability Status and Ratings for Civilian Veterans 18 Years and Over							PBG031	PBG031	PBG031	PBG029



What data on veterans are <u>not</u> available from any U.S. Census Bureau surveys?

Military rank, branch of service, length of service

 Exception: Branch and length are available in the CPS veteran supplement

Combat experience

Exception: Available in the CPS veteran supplement

Homelessness

VA benefits other than service-connected disability

Health status of veterans



External Resources

Bureau of Labor Statistics

Employment Situation of Veterans Report

Department of Veterans Affairs <u>National Center for Veterans Analysis and Statistics</u> <u>Veterans Benefits Administration Reports</u> <u>Project CHALENG</u> (veteran homelessness)

U.S. Department of Housing and Urban Development Annual Homeless Assessment Report to Congress Homeless Population and Subpopulation Reports

