## 2021 Manufacturing Day

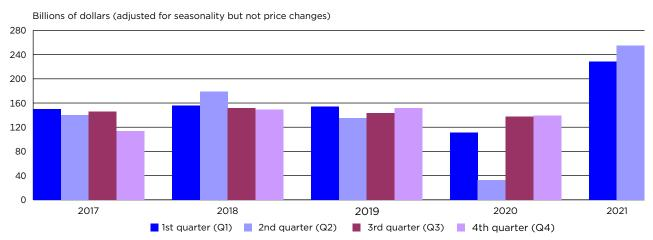
### Quarterly Manufacturing Statistics in the United States

Released October 1, 2021

This brief is the result of the Quarterly Financial Report (QFR) conducted by the U.S. Census Bureau. The QFR provides timely, accurate data on business financial conditions for use by government, private-sector organizations, and individuals. The Census Bureau has been publishing the QFR for more than 70 years, dating back to 1947. Data published covers income statement and balance sheet items for manufacturing companies, as well as mining, wholesale trade, retail trade, and selected services.

U.S. manufacturing corporations' seasonally adjusted after-tax profits in the second quarter of 2021 totaled \$255.2 billion, up \$26.9 ( $\pm$ 0.8) billion from the after-tax profits of \$228.4 billion recorded in the first quarter of 2021, and up \$222.3 ( $\pm$ 1.6) billion from the after-tax profits of \$32.9 billion recorded in the second quarter of 2020.

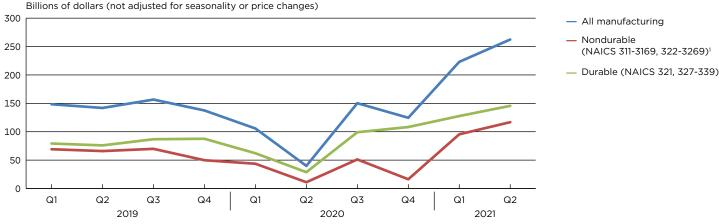
#### U.S. Manufacturing Corporations Seasonally Adjusted Quarterly After-Tax Profits



Source: U.S. Census Bureau, Quarterly Financial Report, <www.census.gov/econ/qfr/>.

Nondurable goods manufacturers' second quarter 2021 unadjusted after-tax profits totaled \$116.8 billion, up \$21.4 (±0.6) billion from first quarter 2021 after-tax profits of \$95.4 billion. Durable goods manufacturers' second quarter 2021 unadjusted after-tax profits totaled \$145.6 billion, up \$18.0 (±0.9) billion from first quarter 2021 after-tax profits of \$127.6 billion.

#### After-Tax Profits in Nondurable and Durable Manufacturing

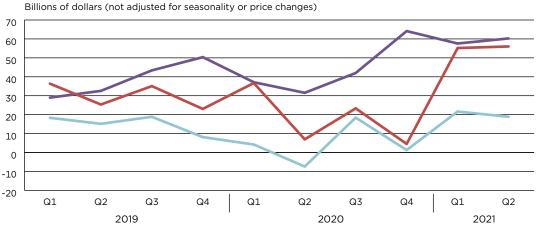


<sup>1</sup> North American Industry Classification System (NAICS). Source: U.S. Census Bureau, Quarterly Financial Report, <www.census.gov/econ/qfr/>.



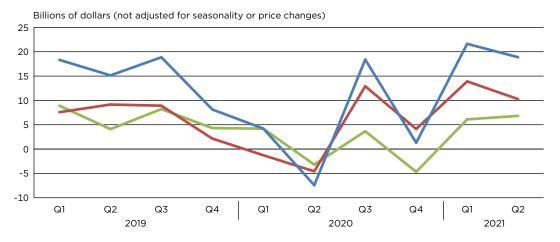
# 2021 Manufacturing Day

#### **After-Tax Profits in Selected Manufacturing Industries**



- Chemicals (NAICS 3250-9)1
- Computer and electronic products (NAICS 3340-9)
- Transportation equipment (NAICS 3360-9)

#### After-Tax Profits in the Transportation Equipment Manufacturing Industry



- All transportation equipment (NAICS 3360-3369)<sup>1</sup>
- Motor vehicles and parts (NAICS 3361-3363)
- Aerospace products and parts (NAICS 3364)

<sup>&</sup>lt;sup>1</sup>North American Industry Classification System (NAICS). Source: U.S. Census Bureau, Quarterly Financial Report, <www.census.gov/econ/qfr/>.

<sup>&</sup>lt;sup>1</sup>North American Industry Classification System (NAICS). Source: U.S. Census Bureau, Quarterly Financial Report, <www.census.gov/econ/qfr/>.