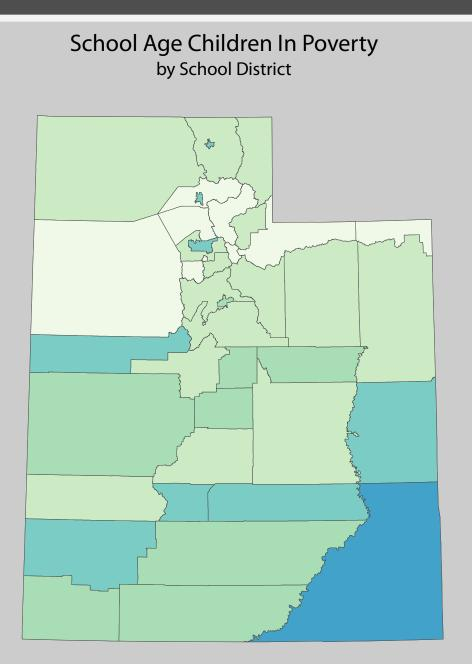
Poverty Estimates, 2009: Utah

Small Area Income and Poverty Estimates Program U.S. Census Bureau



Source: U.S. Census Bureau, Small Area Income and Poverty Estimates (SAIPE) Program, Dec. 2010

0 25 Mil



Utah U.S. Metropolitan and micropolitan statistical areas defined by U.S. Office of Management and Budget as of Nov. 2008

Poverty by Metropolitan Status

> Children in Families Ages 5 to 17

25 %

20 %

15 %

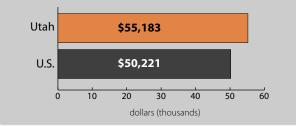
10 %

5 %

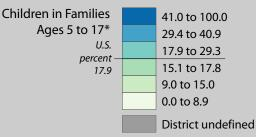
0%

Metropolitan

Median Household Income



Percent in Poverty by School District



* Percentages shown are not true poverty rates as the denominator includes all children ages 5 to 17

U.S. Department of Commerce Economic and Statistics Administration U.S. CENSUS BUREAU