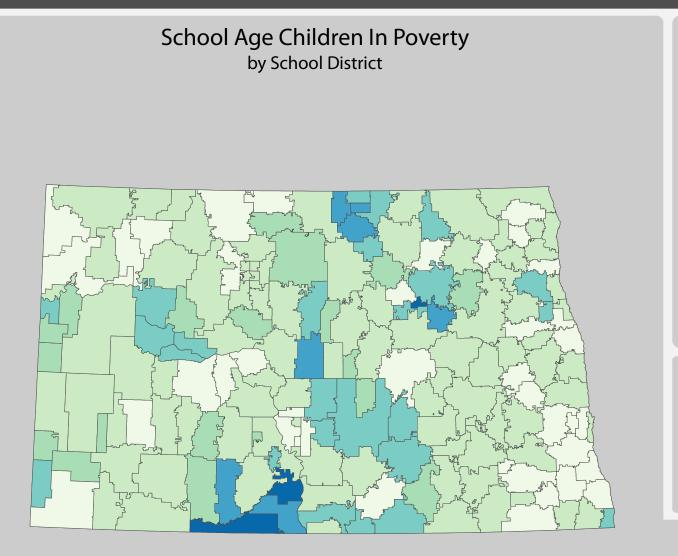
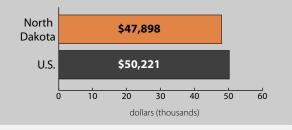
Poverty Estimates, 2009: North Dakota



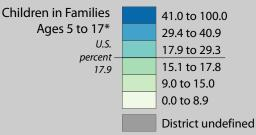
Status Children in Families Ages 5 to 17 25 % 20 %

Poverty by Metropolitan

Median Household Income



Percent in Poverty by School District



* Percentages shown are not true poverty rates as the denominator includes all children ages 5 to 17

Source: U.S. Census Bureau, Small Area Income and Poverty Estimates (SAIPE) Program, Dec. 2010

0 20 Mile