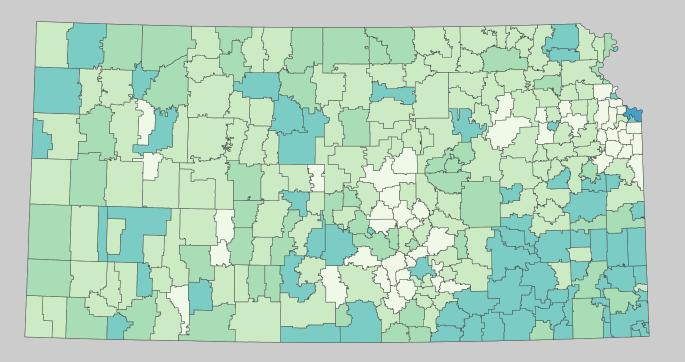
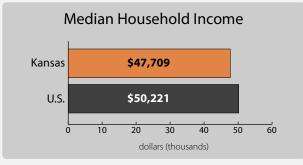
U.S. Census Bureau

Poverty Estimates, 2009: Kansas

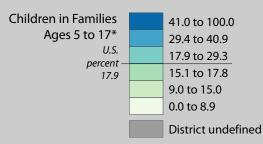
School Age Children In Poverty by School District



Poverty by Metropolitan Status Children in Families Ages 5 to 17 20 % 15 % Metropolitan Micropolitan Other Kansas U.S. Metropolitan and micropolitan statistical areas defined by U.S. Office of Management and Budget as of Nov. 2008



Percent in Poverty by School District



* Percentages shown are not true poverty rates as the denominator includes all children ages 5 to 17

Source: U.S. Census Bureau, Small Area Income and Poverty Estimates (SAIPE) Program, Dec. 2010