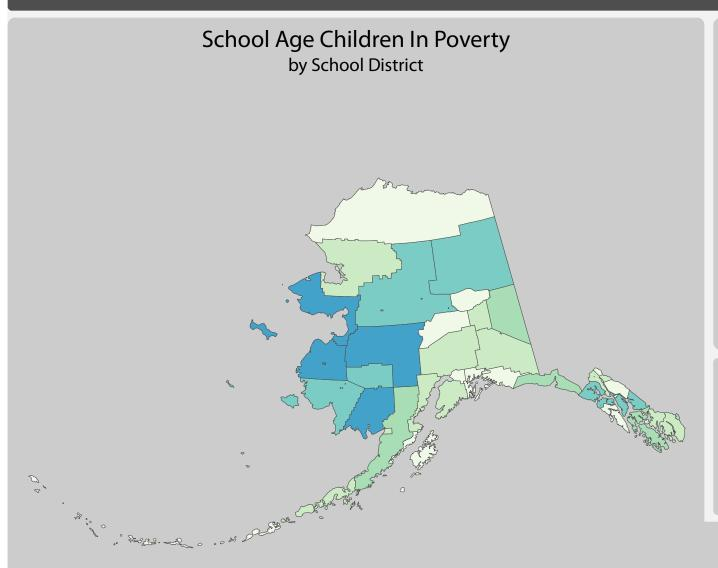
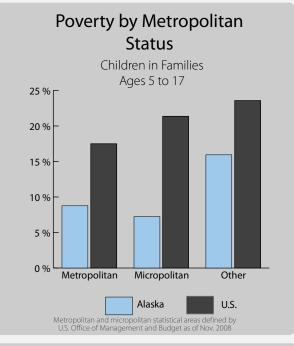
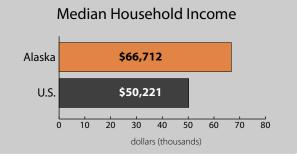
## Poverty Estimates, 2009: Alaska

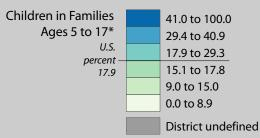
U.S. Census Bureau







## **Percent in Poverty by School District**



\* Percentages shown are not true poverty rates as the denominator includes all children ages 5 to 17

Source: U.S. Census Bureau, Small Area Income and Poverty Estimates (SAIPE) Program, Dec. 2010

0 100 Miles

Unified and Elementary School District boundaries are as of January 1, 2010